







# New generation HANABI series, HVS-2000 7M/E<sup>\*</sup> switcher launched

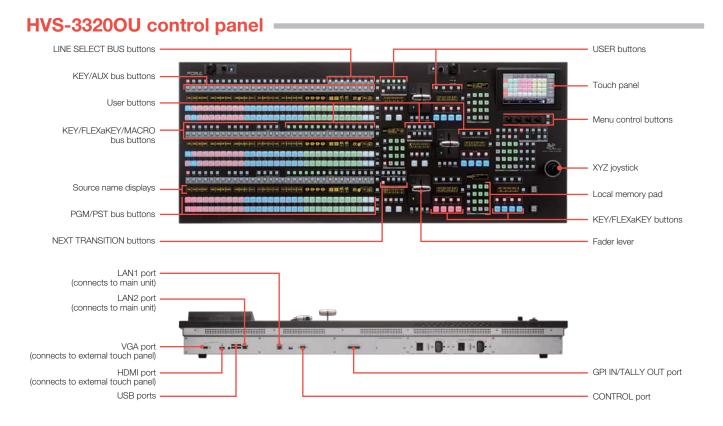
## HANABI HVS-2000

The new HVS-2000 switcher is a powerful 7 Video M/E machine and a game changer in today's video production switchers. Now with the power in our new HVS-7M/E technology, the switcher can be used in a variety of applications.

- Up stream transition effects
- Down stream transition effects
- Add the pure power of 7 real M/Es for multiple independent on-stage monitor display control or add multiple control panels to operate from a control room...each with mixes, wipes, keys, and DVEs including preview control.

The new HANABI will allow its users to win the video production race with all of its quality features and ease of operation.

\* 7M/E capability: 3M/E + exclusive 4MELite™ with FLEXaKEY™



## HVS-2240OU control panel



## **Reasons to buy**

## Easy-to-use control panel

Offers enhanced usability and supports accurate control through color-coded button lights for specific material or button functions, a built-in 7-inch mini menu touch panel with thumbnail display, button/macro bus macro name display, and more. Direct input via a three-axis (XYZ) joystick, dials, and a keyboard. Several user-customizable buttons are available to assign as functions.

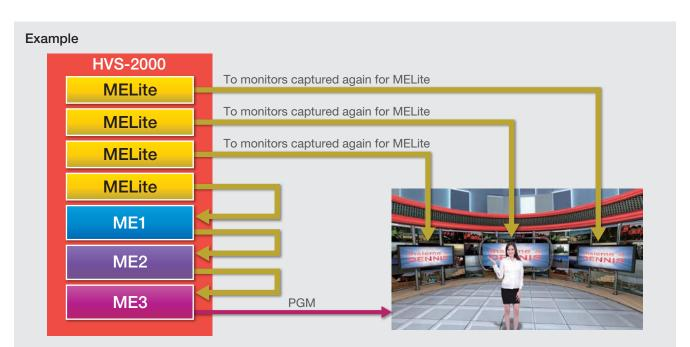


## keyers per M/E, plus 4 FLEXaKEY per system

The four FLEXaKEY system can be freely assigned to M/E 1, M/E 2, or MELite<sup>™</sup> (AUX output). When assigned to M/E 2, up to eight keyers (4 keys and 4 FLEXaKEY) can be combined. DVE is available for FLEXaKEY to generate multiple P-in-Ps. FLEXaKEY can also be assigned to an MELite bus and Advanced Aux as an upstream keyer, and to multiple AUX buses to change each with keying output. Useful in many scenarios.

## 7M/E performance—3M/E + 4 MELite, with FLEXaKEY architecture

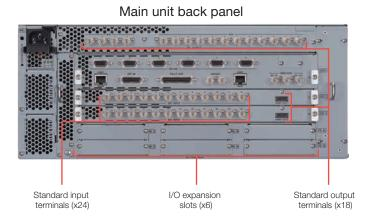
In addition to three full M/E's (optional), the switcher includes MELite. With cuts, mixing, wiping, and keying "all with preview" available from four MELite buses. Operators will enjoy the performance of 7M/E's in a single unit. Versatile in re-entry, MELite is ready for a broad range of scenarios, such as providing an independent "web cut" output, expanding an operation with multiple control surfaces, delegating M/E resource and even allowing a single operator from a single desk to easily control independent transitions on multiple monitors. Excellent for staging applications.



## **Reasons to buy**

## 24 inputs/18 outputs standard, expandable to 48/18 or 40/22

Besides standard inputs and outputs, six expansion slots enable you to add optional I/O cards for easy in-field expansion. Easily incorporate an array of content from PC sources (such as PowerPoint, videos played on computers, webcam images, or Skype calling screens) and combine it with broadcast material. Even analog composite I/O can be added.



## 2.5D DVEs (total: 8 per system), 3D DVEs (total: 4; optional per system) up to 4 channels per M/E or MELite

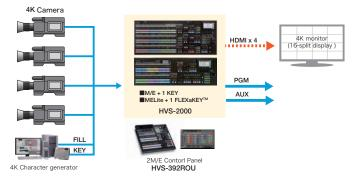
2.5D DVEs enable free arrangement of P-in-Ps in a 3D space using global axes. Also combines exceptionally well with 3D content, as with virtual studios. Flying key, which moves titles with DVEs applied, is available from all DVEs and can be assigned to all resources in any M/E, whether PGM, PST, or KEY 1–4. P-in-Ps are available in a variety of other shapes besides standard shapes such as quadrilaterals, and can be used in live sports coverage, for example. The switcher's 3D DVEs include page turn and other warping effects.



## Expanded 4K mode

No need to configure I/O settings when using 4K systems. Four 3G-SDI lines (I/O or bus) are automatically grouped. Expanded system settings enable output of down-resized video or DVE from built-in multi viewers.

#### Example of 4K system configuration



## **Applications**



## Broadcasting environments/control rooms

The HVS-2000 can be the main switcher for: Broadcasting Stations/control rooms, cable TV stations, Internet television providers and satellite studios. The advanced features and programmability of HVS-2000 allow you to create high quality content without any compromise. FOR-A's quality and attention to detail ensures a reliable solution for live programming.



#### Live staging / Event production

The combination of the HVS-2000 and its rich feature set makes it the best suited switcher for live applications where systems need to be set up temporarily in a short amount of time. MELite allows multiscreen staging with effects, including cuts, mix, wipe, keys and DVE. You can reduce the number of switchers and streamline system operation, keeping everything simple and easy for everyone.



## Mobile OB and Up-Link production trucks

The HVS-2000 is perfect for mobile video production or Up-Link applications in which space is limited. The HVS-2000 switcher offers a rich feature set perfect for live or recorded production. With integrated frame synchronizers and up to 4 multi viewers, the HVS-2000 can reduce the amount of equipment required in the truck. Using multiple control panels, the system can also provide an environment for several operators, each in charge of separate tasks, including a dual-feed operation.

## Main features -

- 6M/E capability: 2M/E + exclusive 4 MELite with FLEXaKEY architecture
- Expandable to 3M/E (Optional), offering the performance of up to 7M/E: 3M/E + 4 MELite (with FLEXaKEY)
- 24 in/18 out standard (including 2 HDMI). Up to 48 in/18 out or 40 in/22 out (optional)
- 6 I/O expansion slots: HVS-100 series optional cards can be installed
- PGM, PVW and 2 CLEAN outputs per full M/E
- Supports 3D DVEs that can be used in 4K video processing (optional)
- Supports 4K input in 2SI format (optional)
- Multi format: HD/SD/HDMI/Analog/VGA (optional)
- 3G/4K Ready (S/W option)
- 4 x Keyers per M/E, and 4 x FLEXaKEYs (assignable to M/E or AUX) Up to 6 keyers to M/E1, up to 8 keyers to M/E2, and up to 4 keyers to AUX are assignable
- 8 x 2.5D DVE plus 4 x 3D DVE (Optional)

### Five key features for advanced operation

#### **FLEXaKEY**

Powerful quad FLEXaKEY allows the operator to place keyers in practical areas of the switcher:

- Add keys to traditional M/E resources to provide more graphic layers
- Add keys to AUX and multiply additional M/E's (MELite)
- · Can also expand and multiply AUX bus transitions

The HVS-2000 V6MU engine is the only system that offers this kind of pure power and user flexibility.

#### **MELite**

This powerful, distinguishing and core feature allows a traditional AUX bus to transform into a full functional M/E with cuts, mixes, wipes, keys all with preview (MELite). The MELite is the building block to a real full-function 6M/E switcher and can be assigned upstream or downstream from main mix effects. Also, MELite allows operators to configure a 3M/E switcher with a 3 rows control surface that provides independent output with transitions to display sources on back monitors in the studio.

- 18 Auxiliary buses (2 HDMI, 12 SDI, 8 AUX transition, 6 MELite function)
- Intuitive GUI software HVS-2000GUI is included which allows HVS-2000 control and settings to be configured
- Control panel with LED, RGB, user-configurable color buttons and 7-inch touch mini menu GUI
- 4 multi viewers (standard: 2, up to 4 MVs, and 64 windows)
- All inputs have FS with Still image store and capture
- 4 dedicated still/clip stores installed as standard with 900 frames at 1080 resolution (approx. 30 seconds at 1080i) of built-in memory. Optional expansion cards available.
- All full ME keyers have chroma keys and ability to add 2 optional channels of advanced chroma keys
- Easy operation with Midas Touch™ master set up and configuration GUI
- ONStage<sup>™</sup> mode for stage and multiscreen application
- · Color corrector input, output, and bus lines (optional)

#### ONStage

Another exclusive feature of the switcher is ONStage, a newly developed technology designed specifically for staging events, such as house of worship or corporate events where multiple image magnification displays are used, each with independent transitions. This is the first switcher mode that allows operators to see mix, wipe, key and DVE changes with full preview control connected directly to the fader controller transition area. With ONStage, operators have more power and creativity in their video switching than ever before.

#### P-MEM<sup>™</sup>

P-MEM is capable of saving and recalling full switcher set-up or series of operations on M/E, MELite and AUX. P-MEM can be used with macro functions and operators only need to push one button to perform a complex series of events.

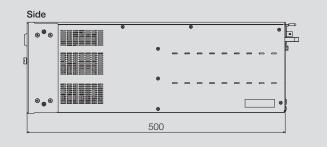
#### Midas Touch

A new menu system that allows operators to easily configure and change system parameters, offering full system control, using both a built-in 7-inch touch panel (MiniMenu™) with thumbnail display and external monitor.

Unit: mm

#### **External view**

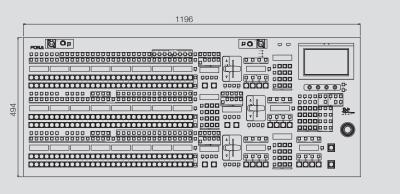
#### Main unit



#### Rear

စိတ်တတ်တတ်တတ်မှ • စတ်တ	60° 6
🖞 💭 💭 💭 💭 💭 💭	
<u></u>	
9 <u>80,00000000000000000000000000000000000</u>	<b>9</b>
ê ên ê ên ê	

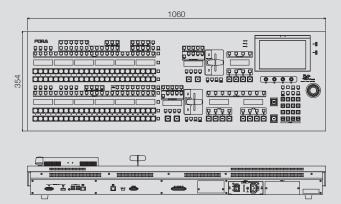
#### HVS-3320OU control panel





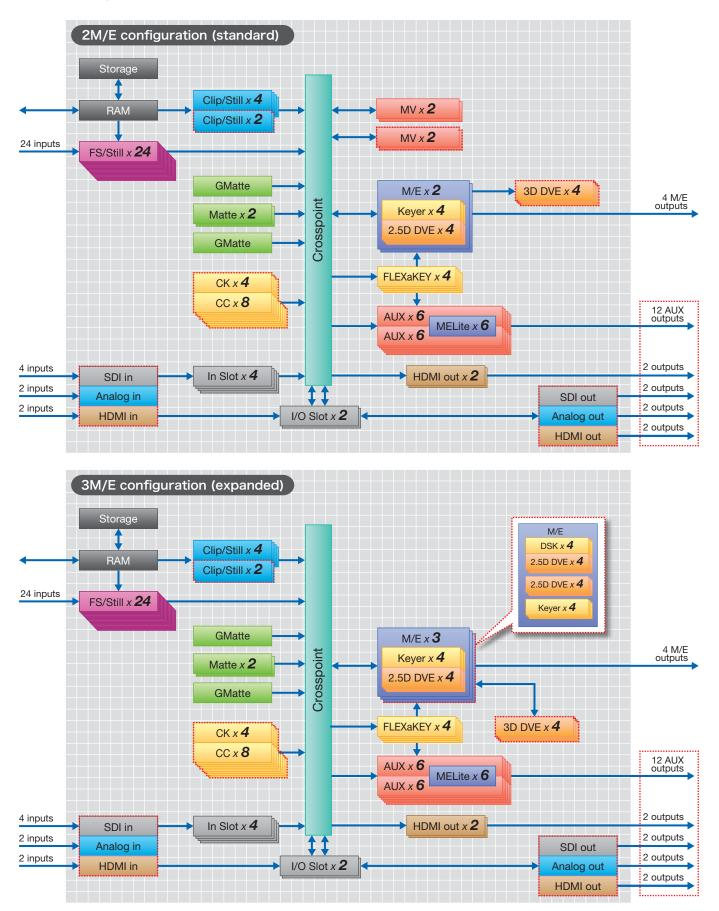


#### HVS-2240OU control panel





## **Block diagram**



: Expansion cards (optional)

## Options


## **Control panels**

 Up to 3 control panels can be connected simultaneously. HVS-2000 dedicated control panels: HVS-3320OU, HVS-2240OU
Other control panels\*1: HVS-391OU/392ROU/392OU/392WOU

- \*1 Firmware modification required for use with the HVS-2000
- A single processing main unit can supply a dual operation. Able to share resources between two independent suites
- Link buses and keys in multilingual or a dual-feed production. Have the second language follow the primary language for simultaneous switching of on-screen text prepared for each screen



• Four types of AUX remote control panels available. Allows remote aux control or even a shotbox for user button control or macro recall



• Up to 12 AUX remote control panel connections (Planned for future support)

## **Expansion cards**

HD/SD-SDI Input Card

PC (HDMI/VGA) Input Card

With the HVS-2000, you can add just the input and output formats and functions you need, in just the amount needed. The six I/O expansion slots enable support for additional HD/SD-SDI, analog component/composite, HDMI, and RGB connectivity. Other cards expand capabilities by adding four channels of 3D DVEs, two channels of multi viewer display, color correction, or advanced chroma keying.



4 channels of HD/SD-SDI output are possible using a single card. A frame

2 inputs are provided. SD images can be processed internally as HD images.

synchronizer function for all inputs and re-size (expansion) function for



### HVS-100AI: Analog Video Input Card

2 channels of analog video signal input are possible using a single card. Input terminal 2 is a dedicated connector (conversion connector supplied). The user can select between analog composite and analog component (HD or SD) input for each input terminal.





## • HVS-100DO: HD/SD-SDI Output Card

HDMI and VGA terminals have been mounted onto a single card. 2 input channels are possible using both.

2 channels of HD/SD-SDI output are possible using a single card. As down-converters are provided for all outputs, HD and SD images can be simultaneously output.

## **Options**



#### HVS-100AO: Analog Video Output Card

2 channels of analog video signal input are possible using a single card. Output terminal 2 is a dedicated connector (conversion connector supplied). Select between analog composite and analog component (HD or SD) output for each output terminal.



### HVS-100PCO: PC (HDMI/VGA) Output Card

HDMI and VGA terminals have been mounted onto a single card. 2 output channels are possible using both.



### HVS-2000DVE: Four-channel 3D DVE Expansion Card

4 channels of 3D DVE output are possible using a single card. 12 total channels of DVEs are available, including 2.5D DVEs as standard. Includes effects such as page turn, ripple, and wave, as well as cropping with rounded corners.



### HVS-2000DVE-EX: 3D DVE 4K Expansion Set

Adds 3D DVEs available in 4K video processing. Assign one 3D DVE channel when working with 4K or six channels (two for each M/E) for 3G/HD/SD-SDI formats when using the 3M/E Expansion Card.



## HVS-2000MV: Multi viewer 2ch Expansion Card

Replicates the features of the standard multi viewer and adds another 2 channels of multi viewer display.



Color Corrector / Advanced Chroma Keyer Card

Adds 4 channels of chroma keying and 8 channels of color correction.

Chroma keying can be applied to FLEXaKEY signals and color correction to



## 3M/E Expansion Card

Adds M/E3 along with 4 keyers, 4 DSKs and 8 channels of 2.5D DVE using a single card. Offers the performance of up to seven M/Es when MELite buses are added to the three M/E buses.\*

\* Cannot be used in conjunction with the built-in multi viewers or optional HVS-2000MV.

## Software

Optional software introduces 3G-SDI and 4K format support or adds a switcher control interface.

#### • HVS-2000ED:

#### Editor Interface Software

source material or to video from AUX output.\*

\* Advanced CK supports HD only

Enables switcher control using control commands that expand the editor interface. Can also be linked to OTC-1000 or GearLink™.

#### • HVS-2000GUI:

#### GUI software

Intuitive GUI software allows HVS-2000 control and settings to be configured.

• HVS-2000EXP3G:

### 3 Gbps Expansion Software

Introduces 3G-SDI format support, enabling the switcher to be used with 4K systems.

#### • HVS-2000-2SI:

#### 4K-2SI Compatibility Software

Enables direct switching of 2SI video, with less camera output delay than with SQD.

#### **Specifications**

Video formats	1080/59.94i, 1080/50i, 1080/29.97PsF, 1080/25PsF, 1080/24PsF, 1080/23.9	8PsF, 720/59.94p, 720/50p, 525/59.94 (NTSC), 625/50 (PAL)		
Video formats (optional)	1080/59.94p, 1080/50p (Level-A)			
Video inputs	HD-SDI: 1.5 Gbps or SD-SDI: 270 Mbps, 75Ω, BNC x 24 (FSs on all inputs)			
Video inputs (optional)				
HVS-100DI-A	HD-SDI: 1.5 Gbps or SD-SDI: 270 Mbps, 75Ω, BNC x 4 (FSs on all inputs and	resize engines on 2 inputs)		
HVS-100AI	HD analog component, SD analog component, Analog composite	······································		
HVS-100PCI	HDMI*1: XGA to WUXGA/HDTV (1080p, 1080i, 1080PsF), XGA to WXGA/HDTV (720p), VGA to XGA/SDTV (SD)			
	RGB: XGA to WUXGA/HDTV (1080p, 1080i, 1080PsF), XGA to WXGA/HDTV (			
HVS-2000EXP3G	3G-SDI: 3.0 Gbps			
Number of video inputs	Standard: SDI x 24 / Max.: SDI x 48 (with 6 HVS-100DI-A cards installed)			
Video outputs	HD-SDI: 1.5 Gbps, SD-SDI: 270 Mbps, 75Ω, BNC x 16 (4 M/E outputs, AUX1	to 12), HDMI*1 x 2		
Video outputs (optional)				
HVS-100DO	HD-SDI: 1.5 Gbps, SD-SDI: 270 Mbps, 75Ω, BNC x 4 (Downconverters on 2 outputs)			
HVS-100AO	HD analog component, SD analog component, Analog composite			
HVS-100PCO	HDMI*': SXGA to WUXGA/HDTV (1080p, 1080i, 1080PsF), SXGA to WXGA (720p), SVGA/SDTV (SD) RGB: SXGA to WUXGA/HDTV (1080p, 1080i, 1080PsF), SXGA to WXGA (720p), SVGA(SD)			
HVS-2000EXP3G	3G-SDI: 3.0 Gbps			
Number of video outputs	Standard: HD-SDI x 16, HDMI x 2 / Max.: SDI x 20, HDMI x 2 (with 2 optional output cards installed)			
Signal processing	4: 2: 2: 4, digital component			
Quantization	HD/SD-SDI: 10-bit			
Effect	WPE: 100 patterns (modification capability included) / 2.5D DVE: 30 patterns or more DVE WIPEs (modification capability included)			
Transition	Available controller: Fader controller, AUTO or CUT button / Type: MIX or WIPE (DVE included)			
Still/clip store	4 channels (standard) store up to 900 frames at 1080 resolution (approx. 30 seconds at 1080) / 6 channels <sup>+2</sup> (maximum) store up to 1800 frames at 1080 (around 1 minute at 1080 Frame memories in FS provided for all inputs are used for storage			
Keyer/FLEXaKEY	12 channels (4 keyers for each M/E, 4 FLEXaKEY) Bus keyer, Luminance keyer, Full keyer, Chroma keyer, Edge effect FLEXaKEY: can be assigned to AUX outputs			
Multi-viewer	Standard: 2 channels / Max.: 4 channels (64 windows), 2/4/5/7/9/10/11/13/16-way split views with title, tally, audio level meter, safety area, and border display			
Proc. Amp.	Equipped with all inputs/outputs			
Color correction	Standard: 4 channels (2 channels per each M/E) / Max.: 12 channels (optional)			
	Correction mode: Balance, Differential, Sepia Clip mode: YPbPr, RGB			
Event memory	100 events (cross-fade transition available when loading events)			
Macro function	100 macros, No. 00-89: Max. 30 actions, No.90-99: Max. 300 actions			
Genlock input	BB: NTSC: 0.429 Vp-p/PAL: 0.45 Vp-p or Tri-level sync: 0.6 Vp-p,			
	$75\Omega,$ BNC x 1, loop-through (to be terminated with $75\Omega$ terminator, if unused)			
System phase adjust	Horizontal: -1/2 H to +1/2 H			
Genlock output	BB: NTSC: 0.429 Vp-p/PAL: 0.45 Vp-p or Tri-level sync: 0.6 Vp-p, 75Ω, BNC >	<1		
I/O delay	Minimum delay: HD: 1H, SD: 1.7H			
	1 to 2 frames +minimum delay (when FS or re-size engine used)			
	2 to 3 frames +minimum delay (when FS or re-size engine plus DVE used)			
	3 to 4 frames +minimum delay (when FS or re-size engine plus output resize en	3 to 4 frames +minimum delay (when FS or re-size engine plus output resize engine plus DVE used)		
External memory port	HVS-2240/3320OU: USB2.0 x 6			
Interface	LAN1 (MAIN) / LAN2 (SUB): 100BASA-TX/1000BASE-T, RJ-45 x 2, for OU and other external control unit connection			
	GPI IN: 15-pin D-sub (female) for 10 inputs			
	GPI IN/TALLY OUT: 25-pin D-sub (female) for 20 outputs			
	RS-422*4: 9-pin D-sub (female) x 6 (for tally unit connection)			
	ARCNET*5: 75Ω, BNC x 1, loop-through (to be terminated with 75Ω terminator	if unused.)		
	HVS-2240/33200U: RJ-45 x 7, GPI IN/TALLY OUT 25-pin D-sub (female) x 1 for 12 inputs/12 outputs			
Temperature/humidity	5°C to 40°C / 30% to 90% (no condensation)			
Power/consumption	HVS-2000: 100 V AC to 240 V AC ±10%, 50/60 Hz / 496 W (at 100 V to 120 V), 476 W (at 220 V to 240 V) HVS-2240OU: 100 V AC to 240 V AC ±10%, 50/60 Hz / 46 W (at 100 V to 120 V), 46 W (at 220 V to 240 V)			
Dimensions/weight	HVS-3320OU: 100 V AC to 240 V AC±10%, 50/60 Hz / 67 W (at 100 V to 120 V), 63 W (at 220 V to 240 V) HVS-2000: 430 (W) x 177 (H) x 500 (D) mm / 18 kg (incl. optional cards: 30 kg) HVS-2240OU: 1060 (W) x 155 (H) x 354 (D) mm / 12 kg			
Accessories	HVS-33200U: 1196 (W) x 155 (H) x 494 (D) mm / 22 kg (incl. redundant power Operation manual (CD-ROM), AC cords, Rack mount brackets, Control cables	supply to rg/		
Consumables (approx. time for replacement after an uninterrupted	Uperation manual (CD-HOM), AC cords, Hack mount brackets, Control cables HVS-2000: Power unit (5 years), Cooling fan (5 years), 2.5" HDD (3 years) HVS-22400U: Power unit (5 years), SBC battery (3 years), HVS-33200U: Power unit (5 years), SBC battery (3 years)			
service at room temperature)	HVS-332000. Power unit (5 years), SBC battery (5 years) HVS-100DI-A: HD/SD-SDI Input Expansion Card	HVS-2000MV/ MultiViewer 2ch Expansion Cord		
Options	HVS-100DI-A: HD/SD-SDI Input Expansion Card HVS-100AI: Analog Video Input Expansion Card	HVS-2000MV: MultiViewer 2ch Expansion Card HVS-2000ED: Editor Interface Software		
	HVS-100PCI: PC (HDMI/VGA) Input Expansion Card	HVS-2000GUI: Graphical User Interface Software		
	HVS-100DO: HD/SD-SDI Output Expansion Card	HVS-2000-2SI: 4K-2SI Compatibility Software		
	HVS-100AO: Analog Video Output Expansion Card HVS-100PCO: PC (HDMI/VGA) Output Expansion Card	HVS-2000EX: Color Corrector / Advanced Chroma Keyer Expansion Card*6 HVS-2000DVE: 3D DVE 4ch Expansion Card		
	HVS-2000PSM: Redundant Power Supply Unit for MU	HVS-2000DVE: 3D DVE 4CH Expansion Card HVS-2000DVE-EX: 3D DVE 4K Expansion Set		
	HVS-2000PSO: Redundant Power Supply Unit for OU	HVS-2000ME: 3M/E Expansion Card		
	HVS-2000EXP3G: 3 Gbps Expansion Software	HVS-2000RAM: VRAM Expansion RAM		
*1 HDCP-incompatible *2 HVS-2000MV required	*4 For the tally unit connection or EDITOR port (BVS/DVS or GVG-200 protocol: *5 For optional control panel connection	S)		

\*2 HVS-2000MV required \*3 HVS-2000RAM required

\*5 For optional control panel connection \*6 Advanced CK is supported only HD

- MELite, FLEXaKEY, P-MEM, ONStage, Midas Touch, MiniMenu, and GearLink are trademarks of FOR-A Company Limited.

HEAD R. S. INNOVATIONS IN MEEO and AUDIO TECHNOLOGY Head Office: 3-8-1 Ebisu, Shibuya-ku	u, Tokyo 150-0013, Japan		ISO 9001 and 14001 certified (Sakura R&D) www.for-a.com
FOR-A Corporation of America Corporate Office: 11155 Knott Ave., Suite G&H, Cypress, CA 90630, U.S.A.	Tel: +1-714-894-3311	FOR-A Italia S.r.l.: Via Volturno, 37, 20861, Brugherio MB, Italy	Tel: +39-039-881-086/103
FOR-A Corporation of America Northeast Office:	Tel: +1-201-944-1120	FOR-A Corporation of Korea:	Tel: +82-(0)2-2637-0761
2 Executive Drive, Suite 670, Fort Lee, NJ 07024, U.S.A.		1007, 57-5, Yangsan-ro, Yeongdeungpo-gu, Seoul 150-103, Ko	prea
FOR-A Corporation of America Southeast Office:	Tel: +1-305-931-1700	FOR-A China Limited:	Tel: +86-(0)10-8721-6023
8333 North West 53rd Street, Suite 450, Doral, FL 33166, U.S	A.	1307 Huateng Building, No. 302, 3 District, Jinsong, Chaoyang,	Beijing 100021, China
FOR-A Corporation of America Service Center:	Tel: +1-352-371-1505	FOR-A Middle East-Africa Office:	Tel: +971-(0)4-551-5830
2400 N.E. Waldo Road, Gainesville, FL 32609, U.S.A.		Dubai Media City, Aurora Tower, Office 1407, P.O. Box 502688	, Dubai, UAE
FOR-A Corporation of Canada:	Tel: +1-416-977-0343	Agiv FOR-A India Private Limited:	Tel: +91-22-2673-3623
1131A, Leslie Street #209, Toronto, Ontario, M3C 3L8, CANAE	DA	2nd Floor, Valecha Chambers, Link Road, Andheri (W), Mumbai	400053, India
FOR-A Europe S.r.l.:	Tel: +39-039-916-4811	FOR-A South East Asia Office:	Tel: +852-2110-1352
Via Volturno, 37, 20861 Brugherio MB, Italy		Studio 09, Rm. A1, 3/F., Phase 1, Hang Fung Ind. Bldg., 2G Hok Yuen	St., Hung Hom, Hong Kong
FOR-A UK Limited: Trident Court, 1 Oakcroft Road, Chessington, KT9 1BD, UK	Tel: +44-(0)20-3044-2935		

© 2017 FOR-A Company Ltd. FOR-A is a registered trademark of FOR-A Company Ltd. Design and specifications subject to change without notice.